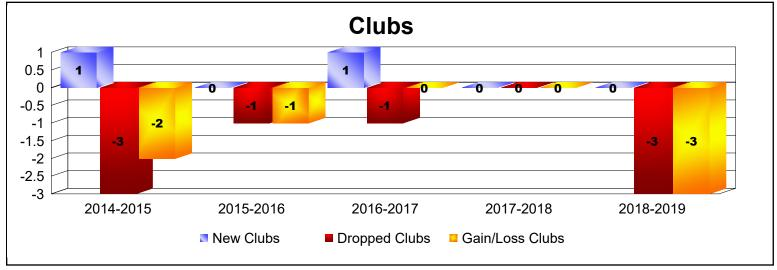
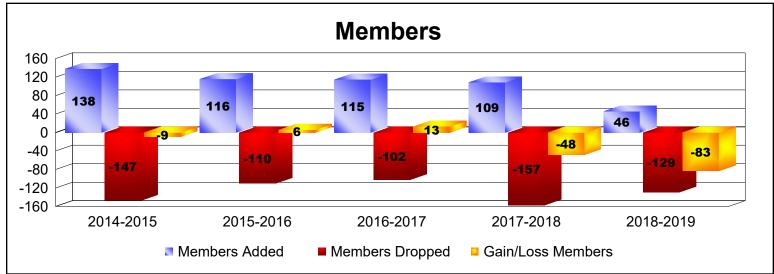
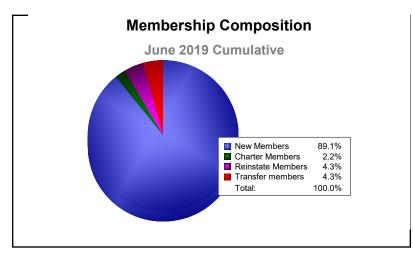
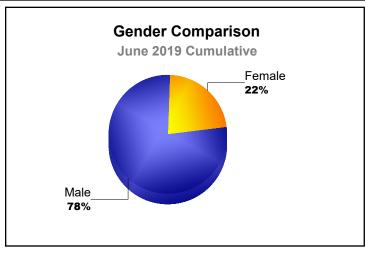
District 5M 3 As of June 2019 Cumulative

Year	New Clubs	Dropped Clubs	Gain/ Loss Clubs	New Members	Charter Members	Reinstate Members	Transfer Members	Total Member Added	Total Members Dropped	Gain/ Loss Members
2014-2015	1	-3	-2	110	20	2	6	138	-147	-9
2015-2016	0	-1	-1	102	4	5	5	116	-110	6
2016-2017	1	-1	0	86	26	0	3	115	-102	13
2017-2018	0	0	0	94	6	2	7	109	-157	-48
2018-2019	0	-3	-3	41	1	2	2	46	-129	-83
Average	0	-2	-1	87	11	2	5	105	-129	-24









MBR0065 Page 1 of 1 10/23/2019 1:29:16PM